KMx Version 14 Release Notes

Introduction	2
KMxLive Updates	3
Presenter/Moderator Dashboard	3
Session Analytics Dashboard	4
Screen Layout Management Options	4
Pushed Content Display Modes	4
KMxLive.com	4
New KMx Adaptive Learning Features	5
Reporting and Data Visualizations	6
Report Data Selector Tool	7
Wizards for Creation of Links, Graphs, Charts and Maps	7
Developer and Administrator Interface Enhancements	8
Administrative Interface Updates	8
Universal Assignment of Custom Data Variable Names	8
Drag & Drop KMx Course Outliner	9
Drag & Drop Exam, Survey and Performance Evaluation Item Sequencing	9
Integrated KMxAuthor eLearning and Simulation Development	10
Summary	10



The Advanced Distributed Learning Platform

Introduction

It is somewhat of a tradition in the software industry to skip over the number 13 when sequencing new releases; similar to how some buildings have no 13th floor. The numbering of KMx Version 14 is consistent with this tradition. This release focused on four major areas:

- 1. KMxLive Virtual Classroom Innovations
- 2. New Adaptive Learning Features
- 3. Reporting and Data Visualizations
- 4. Developer and Administrator Interface Enhancements

Over the past 20 years, KMSI has led the learning and talent management industry with capabilities and features simply not offered by our competitors. KMx Version 14 extends our leadership position with inventions and innovations that will take many years for competitive solutions to implement. As always, all KMSI customers receive the updates and new features without charge. Our pricing has not increased since our release of KMx Version 1 in 2002. For existing customers, the new features will not degrade or negatively impact existing programs or site configurations. For new customers, the new features and capabilities should make their selection of KMx over competitive offerings an easy decision. Not only is KMx far more capable that any competitive offering, it is far less expensive.



KMxLive Updates

KMxLive is the most capable virtual classroom and remote learning technology available. Unlike competitive offerings, KMxLive provides the ability to deliver measurable interactive training content to participants. With KMxLive, instructors deliver exams, simulations, games, surveys, polls, data collection forms and eLearning lessons to learners with extensive monitoring and control features. KMxLive is provided in three primary configurations:

- 1. Conference Room The perfect solution for large-scale training, seminar and education events.
- 2. Training Room Media-rich environment for mid-size events with high levels of interactivity.
- 3. Testing Room Unparalleled technology specifically designed for delivery of high-stakes exams.

KMxLive is also the only technology available that enables on-demand replay users to receive the full experience of the live attendees, including the ability to interact with elements delivered during the live event as if they were actually there.

Presenter/Moderator Dashboard

The revised dashboard provides presenters and moderators with a togglable display that reports real-time participant data during a live session. Clicking on a participant's name will open the participant's gradebook for more detailed information. Status indicators are color-keyed to enable presenters/moderators to quickly identify participant issues and superior performance. The Moderator Dashboard data elements include:

- Current cumulative weighted score
- Attention level
- Session requirements completion %

- Session requirements completion status
- Participant geographic location
- Participant role

ID	Name	Score	Attention %	Complete %	Status	Location	Role
45123	Dave Smith	n/a	100	n/a	n/a	Baltimore, MD	Moderator
41145	Cheryl Gonzalez	100	88	100	Completed Satisfactorily	Linthicum, MD	Participant
43665	Jenny North	96	88	100	Completed Satisfactorily	San Francisco, CA	Participant
43125	Belinda Davis	84	96	100	Completed Satisfactorily	Detroit, MI	Participant
46143	John Munson	84	89	83	Not Completed	Boise, ID	Participant
43765	Collin Green	76	91	83	Not Completed	Yuma, AZ	Participant
44080	Steve Yung	58	98	100	Completed Unsatisfactorily	Rochester, NY	Participant
41264	Connie Johnson	80	100	83	Not Completed	Cleveland, OH	Participant
42123	Olivia Rivers	76	100	83	Not Completed	Ft. Meade, MD	Participant
43565	Nayeli Elliott	96	88	100	Completed Satisfactorily	San Francisco, CA	Participant
46735	Frances Chaney	84	96	83	Not Completed	Detroit, MI	Participant
47813	Rashad Ramos	82	89	83	Not Completed	St. Louis, MO	Participant
45675	Kayden Bartlett	76	91	83	Not Completed	Detroit, MI	Participant
44250	Manuel Roy	58	35	100	Completed Unsatisfactorily	Denver, CO	Participant
46264	Janet Huffman	76	100	83	Not Completed	Yuma, AZ	Participant
43565	Ishaan Maddox	67	58	83	Not Completed	New York, NY	Participant
46735	Abagail Sims	96	96	100	Completed Satisfactorily	Detroit, MI	Participant
47813	Kaylee Lyons	100	89	100	Completed Satisfactorily	Miami, FL	Participant
45675	Jamarion Herrera	76	91	83	Not Completed	Elmira, NY	Participant
44250	Janessa Cannon	84	98	100	Completed Satisfactorily	Lansing, MI	Participant
46264	Damian Hayden	80	100	83	Not Completed	Boulder, CO	Participant

Session Analytics Dashboard

Presenters and moderators are now provided with a togglable display that reports real-time session analytics, by participant, during a live session. Analytics reported include:

- Online time
- Talk time
- Webcam time
- Public and private messages

- Use of emojis
- Hand raise events
- Activity and engagement ranking
- Current connection status

Session Analytic ENGL-2013: Research Methods in E		rd					Sep 1, 2 Dura	021 Active ation: 00:05:05
Overview								
PARTICIPANT &	ONLINE TIME	TALK TIME	WEBCAM TIME	MESSAGES	EMOJIS	RAISE HANDS	ACTIVITY RANK	STATUS
E Sep 1, 07:44:12 AM	(+) 00:05:05	<u>ቆ</u> 00:00:52						Online
Alex	€+) 00:03:18	<u>ቆ</u> 00:00:01					2	Online
© Cindy ⊕ Sep 1, 07:46:09 AM	00:03:09	₽ 00:01:38		Ø 1		01	8	Online

Screen Layout Management Options

We have added a number of new screen layout display options to enable presenters to control the placement of the various display elements, including video, presentation materials, rosters and chat interfaces. Participants can select the best screen layout for their device and personal preferences. The presenter can push screen layout to participants to override participant personal settings.

Pushed Content Display Modes



By default, pushed content (exams, games, simulations, etc.) will display in the slide/whiteboard area. Our latest update includes a togglable icon that enables pushed content to display full-screen. When content is pushed by a moderator, an expand control displays in the lower-right corner of the KMxLive participant interface, near the hand raise icon. Once expanded to full screen, the icon changes to a collapse control. This new feature is also available with the session on-demand replay interface.

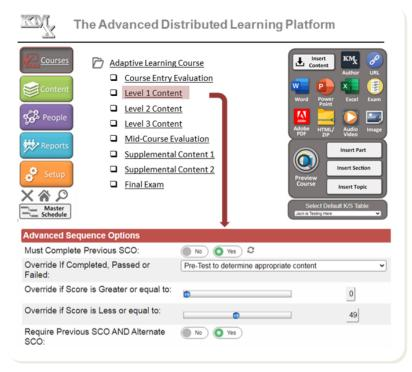
KMxLive.com

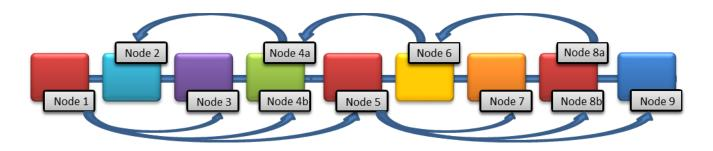
In conjunction with the development and release of KMx Version 14, KMSI launched a new public website that provides KMxLive for organizations that do not currently use the KMx learning platform and need the industry's most capable virtual classroom and remote learning technology. KMxLive.com enables any organization to leverage the capabilities of KMxLive with any learning management system or without a learning management system. The site records participant progress, scores, session times and completion results to any learning management system that supports the SCORM standard with no integration expense. Organizations that do not have a learning management system can manage their virtual and remote learning programs directly from the site with access extensive reporting features.

New KMx Adaptive Learning Features

The KMx Adaptive Learning engine is fully integrated with the KMx Course Outliner and provides learners with a seamless user navigation interface experience. The development interface is designed to enable easy course setup and maintenance. Developers can define content availability thresholds based on element score ranges, aptitude assessments, access sequence and element status.

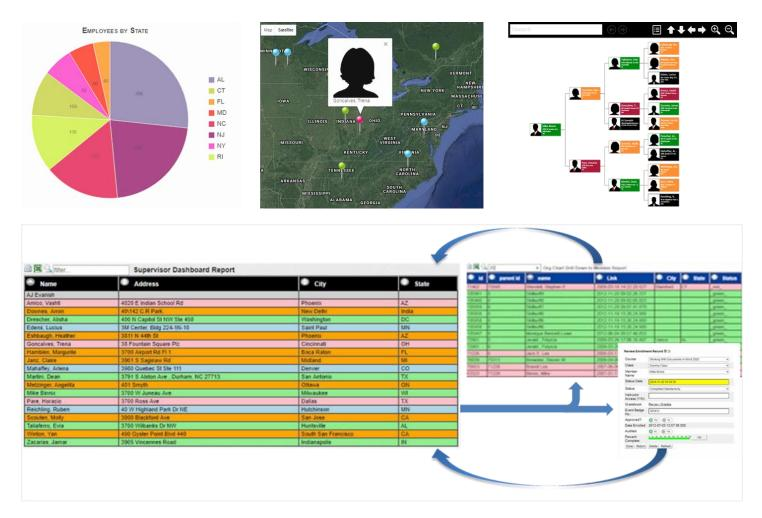
KMx Adaptive Learning supports KMxAuthor, 3rd party authoring tools, MS Office® files, and other web deliverable file formats. All learner data is available using KMx Dynamic Reports and the system provides detailed reporting of learner interactions, achievements, question response data, exam and evaluation retakes, and learner path.





Reporting and Data Visualizations

The KMx reporting and data visualization tools are the most advanced in the industry. Reports, graphs, charts and maps can easily be generated from live system data by site administrators without the use of 3rd party reporting tools and with no knowledge of SQL. All data system elements (including client custom fields) are available.



Create drill-down reports, charts and Google Maps that dynamically link to other reports or KMx forms

Report Data Selector Tool

With KMx Version 14, the report development interface has been significantly updated. In addition to the ability to search and select data elements for use in a report, chart, map or graph, the updated interface provides support for creating static and dynamic data filters and associated Boolean operators. It also provides the ability to design cascading sort criteria for report outputs. The new report development interface is available for all report types and for development of automated course/certification assignments. The new interface also supports the customer's primary language pack to display customer assigned titles (vice system titles) for all custom fields.

0	0		0	0	Links	Charts Maps	Wide	Map Pin Image:	Column 4 🗸
Report Columns	Table	© Field	Filter Order	Filter Operator	Filter Value	Sort Or	Sort Direction	Map Pin Color:	Column 5 V
Column 1 💌	enrollment	Enrollment Unique Identifier	Filter 1 💌	Equals •	305412	Not Selecte		Map Pin Address:	Column 3 V
Column 2 👻	members	Member Name	Not Selected V	Equals •		Not Selected V	Ascending V		
Column 3 🗸	members	Member Address	Not Selected V	Equals •		Not Selected V	Ascending ~	Map Pin City:	Column 6
Column 4 🗸	members	Member Image Url	Not Selected V	Equals		Not Selected V	Ascending V	Map Pin State:	Column 7
Column 5 👻	DBO	Course Enrollment Status Color Code	Not Selected V	Equals		Not Selected V	Ascending V	Map Pin Zip/Postal Code:	Column 8
Column 6 🗸	members	Member City	Not Selected V	Equals •		Not Selected V	Ascending V	Map Pin Country:	Column 9 🗸
Column 7 🗸	members	Member State	Not Selected V	Equals •		Not Selected V	Ascending 🗸	Steps required to create a Google Map:	
Column 8 🗸	members	Member Zip Code	Not Selected V	Equals •		Not Selected V	Ascending 🗸	 Set Wide Report Format Select Report Columns for the Map F 	New and asked Links (i
Column 9 👻	members	Member Country	Not Selected V	Equals •		Not Selected V	Ascending ~	 Press Save Values and Preview Rep 	ort to verify column se
Not Selected ¥	enrollment	Enroliment Results Date	Not Selected V	Equals		Not Selected V	Ascending 🗸	 Select the Report Column that will be Select the Report Column that will be Press the Save button below to valida 	used for the map pin
Not Selected V	enrollment	Ecommerce Name	Not Selected V	Equals 🗸		Not Selected V	Ascending ~	To improve Google Maps location identified	
Not Selected V	enrollment	Attendance Verified	Not Selected V	Equals		Not Selected V	Ascending 🗸	Select a Report Column for the map	
Not Selected V	enrollment	Waitlist	Not Selected V	Equals ~		Not Selected V	Ascending ~	 Select a Report Column for the map Select a Report Column for the map 	pin state
Not Selected ¥	enroliment	Is Ecommerce	Not Selected V	Equals 🗸		Not Selected V	Ascending V	Google Maps also supports::	
Not Selected ~	enrollment	Waitlist Notified	Not Selected V	Equals •		Not Selected V	Ascending ~	Selection of a Report Column that pro	ovides an image to dis
Not Selected ¥	enroliment	Enrollment Audited	Not Selected 🗸	Equals 🗸		Not Selected V	Ascending V	 Selection of a Report Column that will 	I dertermine the color
Not Selected V	class	Class Costs	Not Selected 🗸	Equals 🗸		Not Selected V	Ascending V	Notes: If Report Columns are updated, Previ column settings. If a Report or Form Link is e	
Not Selected V	scorm	SCORM Unique Identifier	Not Selected ¥	Equals		Not Selected V	Ascending ~	Map Pin Label when a map pin is clicked. If e displayed and the Google Map checkbox abo	errors exist in the map
Not Selected ~	scorm	User Unique Identifier	Not Selected V	Equals		Not Selected V	Ascending V	Save	

Wizards for Creation of Links, Graphs, Charts and Maps

As depicted above, the report development interface now also provides wizards to create report element links, charts, maps and graphs. The wizards validate data element selection, identify potential issues and provide context sensitive help dialogs to speed the design and development process.

Developer and Administrator Interface Enhancements

Administrative Interface Updates

The KMx Forms Engine has been updated to enable administrators to toggle form sections to open/close. By default, a form with section headers will display with the Standard Settings section open and the optional/advanced sections closed. This approach is designed to facilitate entry and selection of standard/required elements and group optional/advanced elements into form sections for review and modification as needed.

Modify A Course Record 🕮 🗎				
Select KMx Dynamic Report:	None	~	?	
Standard Settings				Open Section Header
Catalog Title:	None	~	7	
Default K/S Table:	K575 Keurig 2.0 Brewer	۶	2	
Title:	Operation of the K575 Keurig 2.0 Brewer		7	
Description:	This course provides instruction on the operation a the K575 Keurig 2.0 Brewer	ind use of	2	
Available in Catalog:	() No () Yes		2	
Passing Grade %:	io	0	2	
Select Course Prerequisites:	Click Here		2	
Require all pre-requisite courses to be completed:	Q No (Yes		2	
Review Course Content Downloads:	Click Here		?	
Use Bookmark:			2	
Require Supervisor Approval:	Q No W		?	
Review Course Certifications:	Click Here		2	
Have Course Autocomplete:	() No () Yee		?	
Course Only Requires Passing Grade:	() No () Yee		2	
Course offers cert of completion:	No (Ym		2	
Class Options				
Course Behavior				
Notifications				
Course Properties and Information				Closed Section Headers
eCommerce Settings				
Navigation Bar				
Infrequently Used Settings				
Done Return Delete Refresh				

Universal Assignment of Custom Data Variable Names

KMx Language packs are available for virtually any language to provide a localized user experience. Language Packs also enable KMx customers to provide custom and localized titles, icons and phrases for all user interface elements. With KMx Version 14, the language pack system has been extended to include all available custom data fields. This update supports all KMx Forms, Reports, Charts, Graphs and Maps. The update also integrated with the Report Data Selector Tool and associated wizards.

Drag & Drop KMx Course Outliner

The KMx Course Outliner provides a remarkably easy interface for the development of lesson elements and organization of the element into a course. The outliner supports all blends of learning, including eLearning, instructor-led, virtual classroom and remote learning delivery methods. With KMx Version 14, the KMx Course Outliner interface has been enhanced to enable drag & drop arrangement of course lesson elements, and up to 5 levels of indentured sub-elements. The course outliner supports up to 500 total lesson elements per course.

- Deration of the K575 Keurig 2.0 Brewer
 - Purpose of the K575 Keurig 2.0 Brewer
 - Components of the K575 Keurig 2.0 Brewer
 - Displays Controls and Indicators of the K575 Keurig 2.0 Brewer
 - Documentation Provided for use with the K575 Keurig 2.0 Brewer

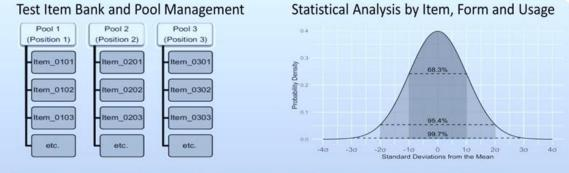
est Title: KMx Developer/Administrator Qualification Exam

K55 Keurig Brewer Exam

Drag & Drop Exam, Survey and Performance Evaluation Item Sequencing

KMx provides the industry's most comprehensive exam, survey and performance evaluation development and delivery engine. The engine is supported by extensive reporting tools and is suitable for high-stakes licensing and certification programs. The KMx exam, survey and performance evaluation development engine is fully integrated with KMxLive for virtual classroom delivery of quizzes, surveys and proctored exams. With KMx Version 14, the KMx Course Outliner interface has been enhanced to enable drag & drop arrangement of exam, survey and performance evaluation elements. The exam, survey and performance evaluation development system supports up to 500 total items per exam, survey or performance evaluation.

Test Item
1 . Language resource files provide which of the following capability? 🖈
2 . Which of the following is not a student interface option?
3 . Class instructors can get which of the following from the student inte
4 . What is the object dependency sequence for an Activity record
5 . Which of the following is not a feature of KMx?
7 . Which of the following is not one of the 18 process icons on the admin
6 . Which of the following is a feature of KMx?
8 . Where does the ``My Act, "pies`` listing appear?
9 . In KMx, a 3rd Party Virt Meeting Room is classified as a?
10 . General Activities support which of the following?
11 . The organization master schedule displays which of the following?
12 . The four element of Knowledge Management are?
13 . The elements of a performance objective are?
14 . A KMx Company provides which of the following:
15 . The following can not be inserted into a course and content management
16 . An exam that is proctored requires?
17 . The KMx Course Development QuickStart System is under which tab 18 . Which of the following is used to schedule a KMxLive virtual classroo
18 . Which of the following is used to schedule a KNXLive virtual classroo 19 . The Course Requirements Autogen feature creates?
19 . The Course Requirements Autogen reature creates;
20 . The K/S Table Autogen reature is used to create/
22 . A Course Content Download can be accessed by the student on the?
22 . A course content bowhload can be accessed by the student on they 23 . The maximum enrollment feature on Review/Modify Class Information page
24 . The waitlist feature on Review/Modify Class Information page provides
25 . A system manager can access how many of the Administrative icons
26 . Scored Test Items can not have which of the following
27 . The maxim number of Test Items on a Test is?
28 . Test Items can have which of the following
29 . The Course Outline Autogen feature requires?
30 . The order of indenture in a course outline is
Resequence Move Up Move Down Next Add Done



All Forms of Statistically Measurable Test Items with Support Materials and References

est Item Types	Select All that Apply	Image/ Diagram	Video	Reference
True/False				
Multiple Choice		0	0	
Matching				
Short Answer		Ø		0
Essay		Ö	Ø	
Sequencing Assessment		Ō	Ø	
Exercise/Simulation			-	-

Integrated KMxAuthor eLearning and Simulation Development

The KMxAuthor eLearning and simulation development system is now fully integrated with the KMx Course Outliner. KMxAuthor is our new authoring system built from the ground up with HTML5 technology. KMxAuthor is designed to enable rapid development of learning and simulations modules for stand-alone use or in conjunction with the KMx Course Outliner to create multi-lesson eLearning programs and training continuums. Course developers can now easily create interactive lessons and process simulations within the course outliner environment by simply selecting the KMxAuthor icon.



Summary

Over the past twenty years, KMSI has become one of the largest learning technology providers in the industry and our KMx platform has provided service to well over 10 million users. KMx is an Advanced Distributed Learning Platform that provides fully integrated eLearning development, learning management, talent management, learning content management and virtual classroom technologies in one easy to use solution. KMx Version 14 further advances our industry leadership position with features that are simply not available from any competitive solution.

KMxLive is our virtual classroom and remote learning technology. Unlike competitive offerings, KMxLive provides the ability to deliver measurable interactive training content to participants. With KMxLive, instructors deliver exams, simulations, games, surveys, polls, data collection forms and eLearning lessons to learners with extensive monitoring and control features. KMxLive is also the only technology available that enables on-demand replay users to receive the full experience of the live attendees, including the ability to interact with elements delivered during the live event as if they were actually there. With the release of KMx Version 14, we have included new KMxLive features that are available to all KMx customers. We have also launched KMxLive.com for organizations that do not currently use the KMx learning platform. KMxLive.com enables any organization to leverage the capabilities of KMxLive with any learning management system with no integration expense or without a learning management system.

In conjunction with the release of KMx Version 14, KMSI is offering a free KMxLive Virtual Classroom to new customers that purchase any KMx learning platform (KMx Enterprise, KMxASP or KMxSaaS) thru November 30, 2022. Current KMx customers with 18 months or more remaining on their current contract have already or will be provided with a free unlimited use KMxLive virtual classroom at no-charge for the duration of their KMx agreement.

KMSI will match or beat the price of any reasonably competitive offering. Complete a comprehensive requirements analysis tailored to your organization's needs at <u>www.kmsi.com</u> and you will see that there is no reason to consider any other learning platform for your organization.

Visit <u>www.kmsi.com</u> to learn more about KMx and download system documentation.

Visit <u>www.KMxDirect.com</u> for free eLearning lessons covering all KMSI software.

Visit <u>www.KMxLive.com</u> to start using the industry's most capable virtual classroom and remote learning technologies.